





D 70x11 — P 7

Code	Height H (mm)	Length L (mm)	Width (mm)	N. flat tubes	Electric towel warmer Power W	Fan heater Power W	Weight (kg)
white or coloured without plug	3						
OPDRTRx521160S5	1203	600	130	12	500	1000	20,5
OPDRTRx521460S7	1528	600	130	15	700	1000	26,5
OPDRTRx521760S1	1852	600	130	18	1000	1000	31,5

x = 0: white /x = 9: coloured /x = 3: anthracite

The electric output is equal to the thermal output at operating mode.

Technical characteristics

- Flat tubes dimension 70x11 mm
- Round collectors 38 mm
- Pipes distance 7 mm
- Mains electricity supply: 230 V AC, 50Hz $\,$
- Class 2, IP 24

Standard equipment

- Fan, 1000W
- Remote control
- Kit of 4 brackets

Electric installation

- The radiator must be installed outside zone 1 (bathroom)
- The switch/electronic control must be in zone 3 (bathroom)
- For safety reasons, the radiator must not be installed beneath a mains socket
- Turning a towel warmer by 180° is not possible
- Every towel warmer has to be installed frontally, and the thermostat has to lie on the lower-right position

Special version

- Agata Linea hot water: available
- Chromed version: not available
- Coloured version: available

Functions

Agata E- Flow has the following operating mode:

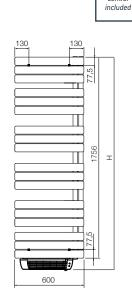
- Electric towel warmer
- Fan
- Electric towel warmer and fan

The towel warmer has five functions:

- Comfort mode: the chosen temperature is regulated by the remote control
- Night mode: the electric towel warmer is regulated at 2°C below comfort temperature
- Pilot wire mode: the electric towel warmer can be adjusted remotely through a central electric radiator regulation system (mode available only in homes fitted with such a system)
- Timer mode: using the remote control, the on and off times of the towel warmer can be programmed hour by hour for the seven days of the week
- Two hour override function: when this function is activated, the radiator operates at maximum power for two hours to heat the room rapidly.
- Freeze prevention function: when the dial is on minimum, the towel warmer comes on automatically when room temperature drops below 7°C.



Max 115 5

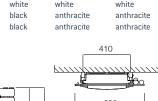


white white coloured black anthracite black

COLOUR SCHEME

Remote


control



I

REMOTE CONTROL

BRACKETS



Brackets

XTB brackets included

Spare parts

Spare part code 550S007600 white Spare part code 550S007700 anthracite

Remote control



included

Spare part code 5525010712	white
Spare part code 5525010722	anthracite